Flower Sugar Maison Apron

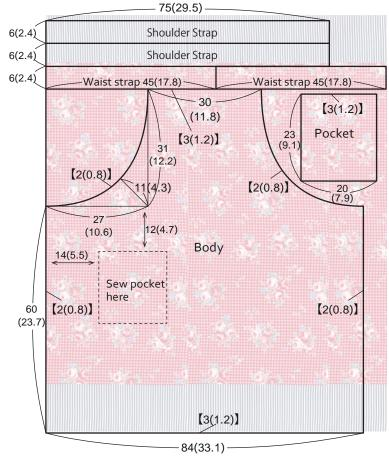
Product number:300478

Materials

- Fabric: width 110cm(43.3in) ×90cm(35.4in)
- One woven label

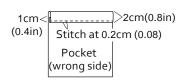
Sewing Pattern

Unit: cm and inches () : Seam allowance 1cm, otherwise specified. Seam allowance included.

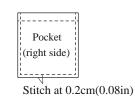


1. Make the pocket then sew it to the body

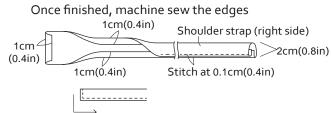
1) Fold the pocket opening two times then machine sew.



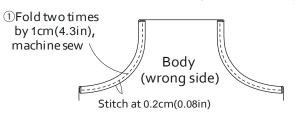
2) Fold the seams of the sides and bottom, machine sew.

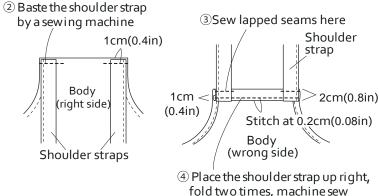


2. Make the shoulder strap (the waist strap is made likewise)

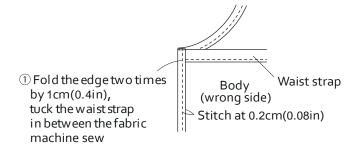


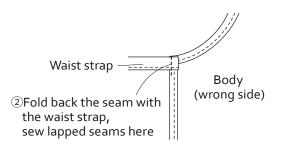
3. Sew the shoulder strap to the body



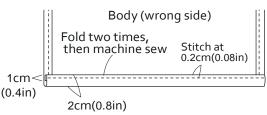


3. Sew the waist strap





4. Sew the hemline



5. Attach the woven label to where you like. Finished!

